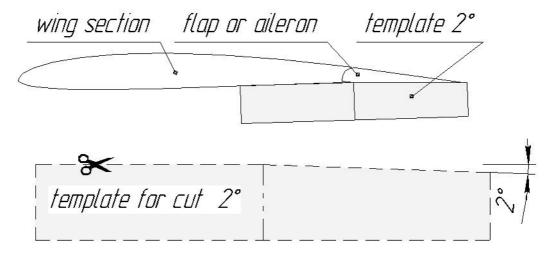
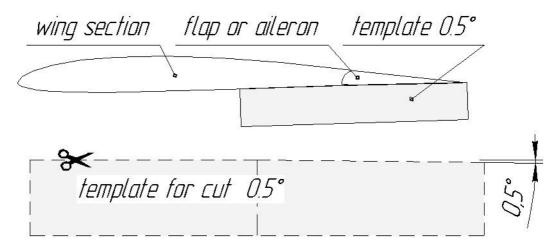
WING TEMPLATE FOR SPRITE, SUPRA, BLASTER

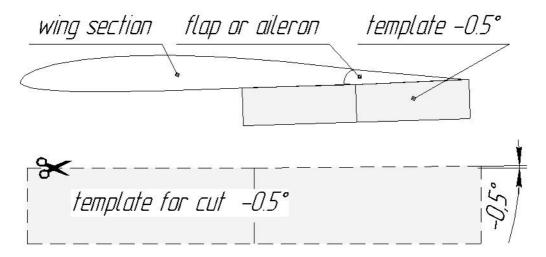
1) CRUISE flight mode.



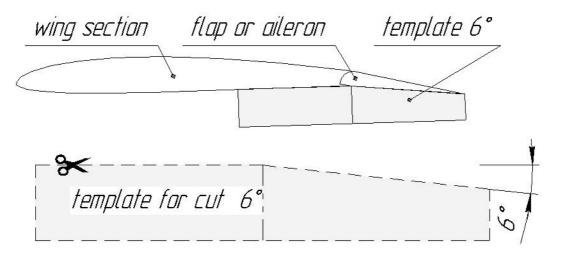
2) SPEED flight mode for best wind penetration.



3) SPEED flight mode after two man tow launch for the highest altitude. Blaster LAUNCH flight mode.



4) Maximum THERMAL flight mode. Also for LANDING mode for ailerons.



5) LAUNCH mode for F3j.

