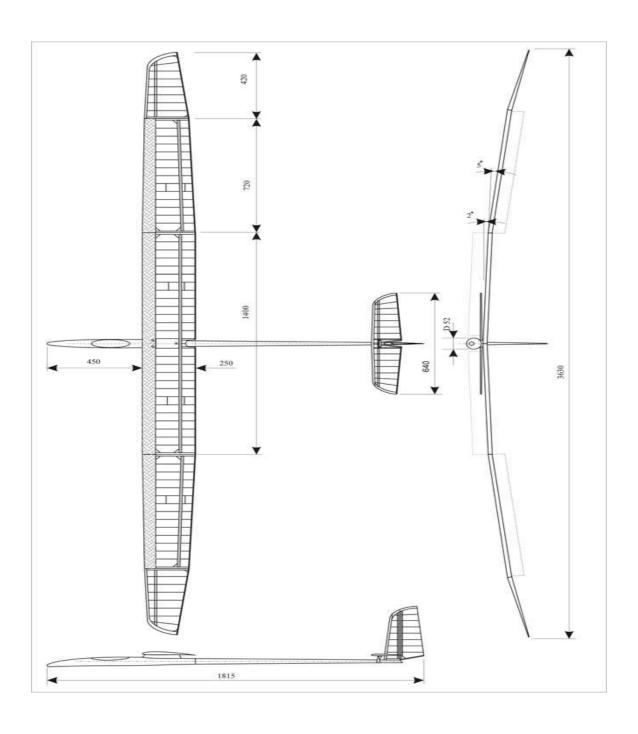
Pulsar Pro 3.6 e Info



Pulsar Pro 3.6 Specifications		
Wing span	3.6 m	142 in
Wing area	79.7 dm2	1235 sq in
Length	175 cm	68.9 in
Flying weight from	1450 g	51.1 oz
Wing loading	18.2 g/dm	6.0 oz/sq ft
Aspect ratio	16.4	
Wing airfoil	AG25	
Dihedral (EDA)	8.8°	
Spinner Diameter	38 mm	
Centre of Gravity	95-105 mm from wing leading edge	
Controls	Rudder, elevator, ailerons, flaps	

Pulsar Pro 3.6 Typical Weights		
Pod	100 g	3.5 oz
Boom	58 g	2.0 oz
Wing c/s	352 g	12.4 oz
Wing tips	372 g	13.1 oz
Tailplane	39 g	1.4 oz
Fin	34 g	1.2 oz
Accessories	45 g	1.6 oz
Total structure	1000 g	35.3 oz
Wiring	37 g	1.3 oz
Receiver	13 g	0.5 oz
Tail servos	18 g	0.6 oz
Wing servos	70 g	2.5 oz
Speed control	42 g	1.5 oz
Motor	120 g	4.2 oz
Prop & spinner	30 g	1.1 oz
Battery	120 g	4.2 oz
Flying weight	1450 g	51.1 oz

Recommended Control Throws		
Rudder	35 mm each way	
Tailplane	15 mm up / 15 mm down	
Flaps	up to 80 degree down	
Ailerons	10 mm up / 8 mm down	
Recommended flight mode settings		
Speed mode	flap 2 mm up, ailerons aligned with flap	
Thermal mode	flap 4 mm down, ailerons aligned with flap	
Crow brake mix	10 mm up aileron with full down flap	

Recommended Servos		
Elevator & rudder	MKS DS6100, Hyperion DS09- AMD, Hyperion DS09-SMD, MKS DS65K, KST DS245	
Flaps	Hyperion DS095-FMD, MKS DS6125 Mini,KST DS125MG, KST DS135MG, KST DS215MG	
Ailerons	MKS DS6100, Hyperion DS09- AMD, Hyperion DS09-SMD, KST DS215, KST DS135MG	

Recommended Powertrains

Hacker A20-6XL with Maxon 4.4:1, Aeronaut 17 x 9 prop, 3S 1.3Ah 65C LiPo, 60A ESC (12 m/s 2400 fpm)

Mega 16/25/3 with Maxon 4.4:1, 20x13 RFM prop, 3S 1.2ah LiPo (2000 fpm, 40A, lightweight setup)

Hacker B40 15L with Maxon 4.4:1 gearbox, 17x10 prop, 3S 1.2ah LiPo (1400 fpm, comp setup)

Kontronic Fun 500-19 with 6.7:1 box, 23x12 RFM prop, 3S 1.2ah 20C LiPo (1800 fpm, comp setup)

Kontronic Fun 500-32 with 6.7:1 box, 17x10 RFM prop, 3S 1.2ah LiPo (1600 fpm)

HyperFlight.co.uk - tel: 01789 336166 - email: sales@hyperflight.co.uk - page 3

Warning, this is not a toy!

If you are new to the hobby of flying RC model airplanes, DO NOT attempt to fly this model by yourself! There are hundreds of BMFA (British Model Flying Association) clubs in the UK. Ask your local hobby shop for the location of the nearest club in your area, or check out the www.bmfa.org.uk web site. Many clubs often have qualified instructors to teach you how to fly. If you are an accomplished pilot then you should have no problem in flying this model. However the model can fly very fast, and is potentially a lethal object. Do fly responsibly, and make sure your third party liability (eg BMFA) insurance is valid.

Limit of Liability

All Vladimir's Models are constructed to the highest standard and made strong enough for all reasonable powertrains and reasonable usage by an experienced and responsible r/c aircraft pilot. By keeping this model you confirm that the parts have not been structurally damaged and are fit for purpose as received. The craftsmanship, attention to detail, and actions of the builder/flyer of this model airplane kit will ultimately determine the airworthiness, flight performance, and the safety of the finished model. You confirm that you take full responsibility for the safe usage, construction, and maintenance of the model, and you will not hold HyperFlight.co.uk or its owners, staff, agents, contractors, or helpers in any way responsible for any damage or injury that may occur as a result of operating or flying this model. HyperFlight's sole obligation shall be to replace those parts of the kit proven to be defective or missing. If you are not willing to agree to this binding

condition of sale please return the model in as-received condition to HyperFlight for a

Parts List

refund.


Wing (3 pieces)
Fuselage pod with carbon canopy hatch
Carbon fibre tailboom
Fin & rudder assembly
Horizontal stabilser (tailplane)
Accessories bag
These instructions


Other equipment needed to complete and fly the model

Radio with receiver and 6 servos
Plugs & sockets for easy wing servo connection
R/C extension leads for the tail servos and wing servos
Electronic speed control (ESC)
Possibly with a 3ABattery Eliminator Circuit (BEC)
Flight battery & suitable battery charger
Motor, gearbox & mounting bolts
Prop hub and spinner
Folding prop blades


NOTE: It is your responsibility source suitable components and to check, and if necessary do additional gluing to all critical joints and mounting parts. Parts may come loose during shipping and in operation, so to eliminate the possibility of model failure please double check and make good as required.


Equipment and Linkage Installation











HyperFlight.co.uk - tel: 01789 336166 - email: sales@hyperflight.co.uk - page 6